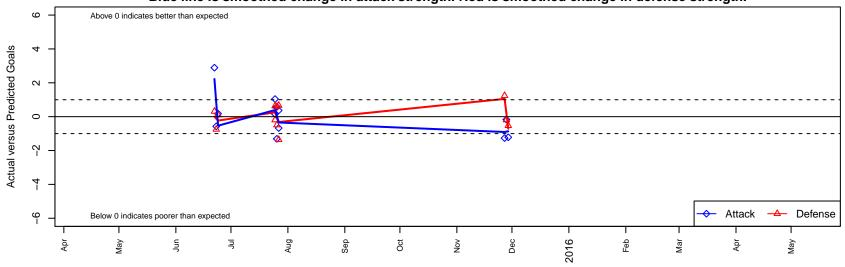
Legends FC G98

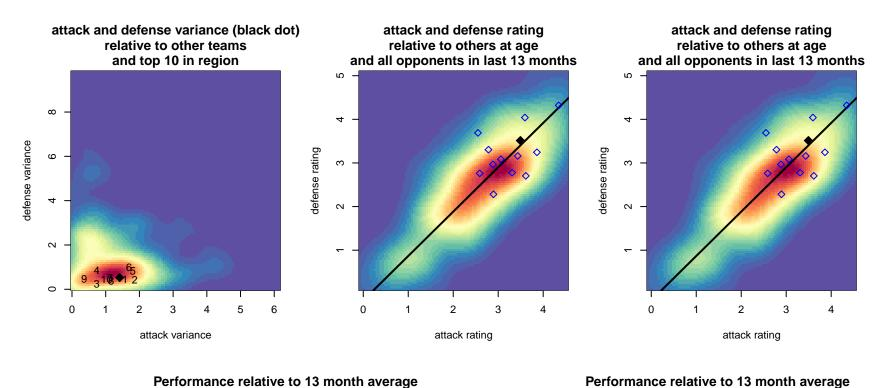
, CAS G98 total strength=1811 attack=32.91 defense=33.56 alt names used: Legends FC 98 (CA-S) (FWCS) LEGENDS FC 98 (CAS) LEGENDS FC 98 (CAS) Venues played: 2015 Far West Regionals U16 2015 Surf Cup Gold U17 2015 Surf College Showcase Swami's Showcas

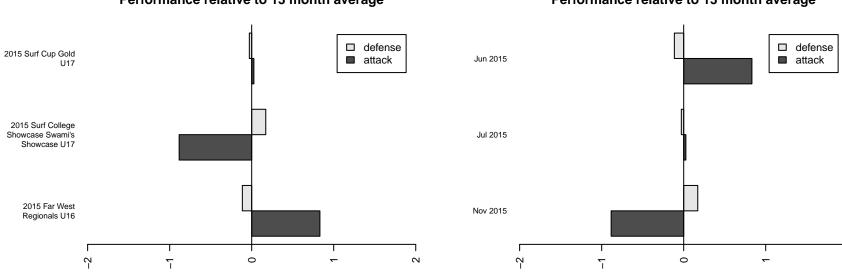
Legends FC G98

Dots are actual minus expected GF (blue circles) and GA (red triangles).

Blue line is smoothed change in attack strength. Red is smoothed change in defense strength.

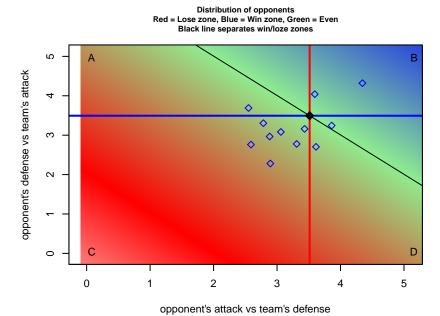






average number of goals per game relative to expected

average number of goals per game relative to expected



olot. A=Neither has attack advantage, B=Opponent has both attack and defense advantage, C=Opponent has both attack and defense disadvantage, D=Both have

date	home		away		venue	pred.home	pred.aw
15–11–29	Galaxy 99 Blues G98	1	Legends FC G98	0	2015 Surf College Showcase Swami's Showc	0.47	1.22
15–11–28	Legends FC G98	2	Sporting BV Rowdies G98	1	2015 Surf College Showcase Swami's Showc	2.17	0.81
15–11–27	Legends FC G98	1	FC Elk Grove Platinum 1 G98	0	2015 Surf College Showcase Swami's Showc	2.26	1.24
15-07-27	MVLA Blue EGSL G98	0	Legends FC G98	1	2015 Surf Cup Gold U17	0.66	1.67
15-07-27	Strikers FC ECNL G98	3	Legends FC G98	2	2015 Surf Cup Gold U17	1.64	1.63
15-07-26	Legends FC G98	2	FC Man U White G98	1	2015 Surf Cup Gold U17	1.42	0.51
15-07-26	Legends FC G98	2	PSPL Surf Academy 1999G	0	2015 Surf Cup Gold U17	3.31	0.59
15-07-25	Legends FC G98	3	Crossfire OR United ECNL Gallium Reserves G98	1	2015 Surf Cup Gold U17	1.96	0.80
15-07-25	Legends FC G98	2	Santa Clara Sporting Green G98	0	2015 Surf Cup Gold U17	1.85	0.63
15-06-24	Legends FC G98	1	Pride SC 99 Predators G98	1	2015 Far West Regionals U16	0.82	1.10
15-06-23	La Roca Premier 99 FD G98	3	Legends FC G98	0	2015 Far West Regionals U16	2.25	0.57
15-06-22	Boise Nationals SC Premier G98	0	Legends FC G98	6	2015 Far West Regionals U16	0.31	3.11